

# COMPLETES ANY OFF GRID SYSTEM


- SIMPLE, AFFORDABLE, RELIABLE POWER
- EASILY INTEGRATES WITH PV
- MAXIMUM POWER IN WINTER
- NIGHT TIME POWER PRODUCTION
- OVER 150,000 UNITS INSTALLED SINCE 1995









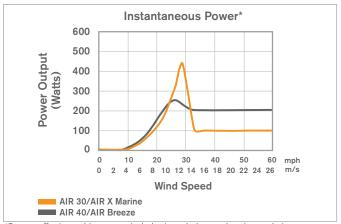




## **TURBINE SPECIFICATIONS**



#### AIR Power Curve

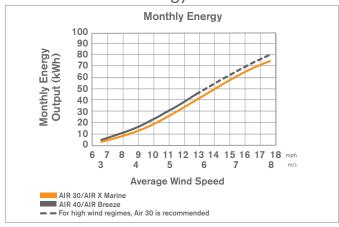


<sup>\*</sup>Factors affecting turbine output include site turbulence, elevation and air temperature

### **Technical Specifications**

AIR BREEZE/AIR 40/AIR 30/AIR X MARINE		
Energy	AIR 40/AIR Breeze: Approx. 40 kWh/mo at 5.5 m/s (12 mph)	
	AIR 30/AIR X Marine: Approx. 30 kWh/mo at 5.5 m/s (12 mph)	
Optimal Operating Environment	AIR 40/AIR Breeze: Quiet operation in low to moderate wind regimes	
	AIR 30/AIR X Marine: Industrial applications in moderate to high wind regimes	
Swept Area	1.07 m <sup>2</sup> (11.5 ft <sup>2</sup> )	
Rotor Diameter	1.17 m (46 in)	
Weight	5.9 kg (13 lb)	
Shipping Dimensions	686 x 318 x 229 mm (27 x 12.5 x 9 in)	
	7.7 kg (17 lb)	
Startup Wind Speed	<b>AIR 40/AIR Breeze:</b> 3.13 m/s (7 mph)	
	<b>AIR 30/AIR X Marine:</b> 3.58 m/s (8 mph)	
Voltage	12, 24 and 48 VDC	
Turbine Controller	Mircoprocessor-based smart controller	
Body	Cast aluminum (AIR Beeze/AIR X Marine: corrosion resistant paint)	
Blades	(3) Injection-molded composite	
Alternator	Permanent magnet brushless	
Overspeed Protection	Electronic torque control	
Survival Wind Speed	49.2 m/s (110 mph)	
Mount	1.5 in schedule 40 pipe	
	48 mm (1.9 in) outer diameter	
Warranty	5 year limited warranty	
Certifications	C € , (AIR 30/AIR 40 only)	

#### AIR Energy Curve



Applications	AIR 30 AIR X Marine	AIR 40 AIR Breeze
REMOTE HOMES		<b>✓</b>
marine and Sailboats		<b>✓</b>
RECREATIONAL VEHICLES		✓
RAILROAD	<b>✓</b>	
TELECOMM	<b>✓</b>	
OIL AND GAS	<b>✓</b>	
SCADA SYSTEMS	<b>✓</b>	
LIGHTING SYSTEMS		<b>✓</b>
CATHODIC PROTECTION	<b>✓</b>	
COASTAL APPLICATIONS	<b>/</b>	

#### Towers and Accessories

29' EZ TOWER KIT (PIPE INCLUDED)

27' GUYED TOWER KIT (PIPE NOT INCLUDED)

45' GUYED TOWER KIT (PIPE NOT INCLUDED)

30' MONOPOLE TOWER

36" AND 48" GALVANIZED AUGERS

9' MARINE TOWER KIT

MARINE TOWER HARDWARE KIT